

Plug & Save

Kokam ALL in ONE Series

Rev. 1.2



All in ONE Series

In 2017, **Kokam** launched the new **ALL in ONE** series to meet growing demand for high capacity ESS modular systems. This product meets the growing demand for a fully integrated and modular larger scale ESS (Energy Storage System) system for on and off grid applications with a high degree of functionality for ancillary services such as frequency regulation, Batteries, PCS, inverters and Switchgears are essential to build an ESS. Kokam' s ALL in ONE series integrates these devices to minimize transportation and installation costs. The ALL in ONE series has ALL in ONE Indoor, ALL in One Outdoor Skid Type and ALL in One Outdoor E-House Type to cover customer's diverse usage needs.

All in ONE Outdoor Skid Type



AGTO Model

(Renewable Energy Connection)

- PCS: 75, 100kW

- LiB: 200, 300, 400kWh



AGTO Model

(PV Integrated)

- PCS: 75, 100kW

- LiB: 200, 300, 400kWh

All in ONE Indoor



AGTI Model

- PCS: 50kW

- LiB: 100kWh



AGTI Model

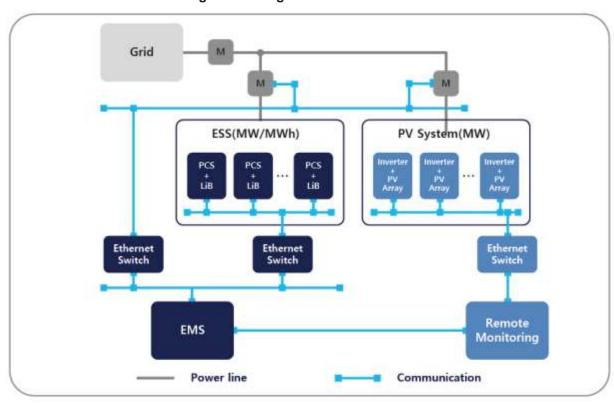
- PCS: 75, 100kW

- LiB: 200kWh

PV System Connection



Configuration Diagram of ALL in ONE with PV



1 PV : Photovoltaic

² LiB: Lithium Ion Battery

3 BMS: Battery Management System

⁴ PCS : Power Conditioning System

5 Ethernet Switch: Switching Hub for Ethernet

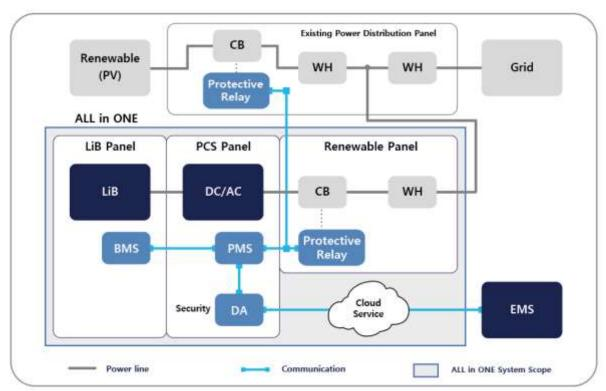
Renewable Energy Connection System

For Additional Installation to existing Power Station



AGTO Model

Configuration Diagram of ALL in ONE Renewable Energy Connection System



1 PV : Photovoltaic

2 LiB: Lithium Ion Battery

3 BMS: Battery Management System

⁴ PCS: Power Conditioning System

5 Ethernet Switch: Switching Hub for Ethernet

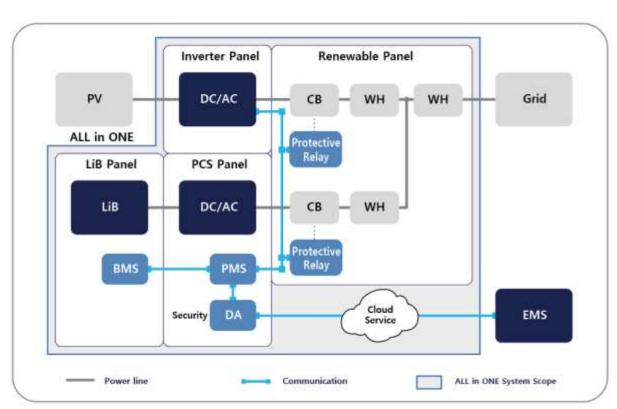
PV Integrated System

For Whole New Construction of Power Station



AGTO Model

Configuration of ALL in ONE PV Integrated System



1 PV : Photovoltaic

² LiB: Lithium Ion Battery

3 BMS : Battery Management System

⁴ PCS : Power Conditioning System

 ${\scriptstyle 5}$ Ethernet Switch : Switching Hub for Ethernet



ALL in ONE Outdoor is designed in skid type which is very easy to transport and install. **ALL in ONE Outdoor** is a Grid-Tied Model which operates in grid connected state, and various applications are available such as Peak Cut, Frequency Regulation, and Renewable Energy Connection depending on customer's usage purpose.

ALL in ONE Outdoor (Grid-Tied Model)

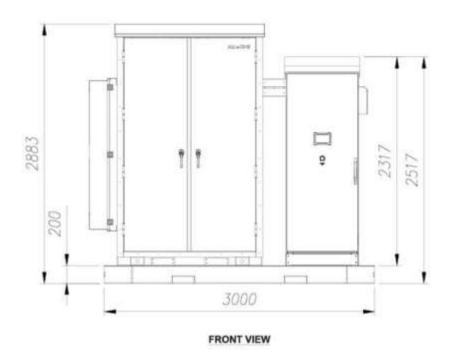
Model Comparison	AGTO 75-200	AGTO 75-300	AGTO 100-200	AGTO 100-300
PERFORMANCE SPECIFICATION	S			
AC Battery Capacity	200kWh	300kWh	200kWh	300kWh
AC Rated Output	75kW	75kW	100kW	100kW
Availability	Above 97%	Above 97%	Above 97%	Above 97%
Round Trip Efficiency	92%	92%	92%	92%
ENVIRONMENTAL SPECIFICATION	NS			
Ambient Temperature	-20℃ ~+50℃	-20℃ ~+50℃	-20℃ ~+50℃	-20℃ ~+50℃
Humidity	0~95%, Non-Condensing	0~95%, Non-Condensing	0~95%, Non-Condensing	0~95%, Non-Condensing
IP Protection (LiB Enclosure)	IP54	IP54	IP54	IP54
P Protection (PCS &Distribution Panel)	IP44	IP44	IP44	IP44
Environment	Outdoor	Outdoor	Outdoor	Outdoor
AC Grid Connection	3phase 4wire 380V	3phase 4wire 380V	3phase 4wire 380V	3phase 4wire 380V
Electrical Transformer	Built In	Built In	Built In	Built In
MECHANICAL SPECIFICATIONS				
Dimensions (W/D/H)	3,000mm X 2,000mm X 2,883mm (Renewables Connection)			
Dimensions (W/D/H)	4,000mm X 2,000mm X 2,883mm (PV Integrated)			
Weight (Renewables Connection)	5,000kg	5,900kg	5,000kg	5,900kg
Weight (PV Integrated)	6,200kg	7,300kg	6,200kg	7,300kg
EMS SPECIFICATIONS				
EMS System	EMS based on cloud			
Security	SSR-VPN Tunneling, Firewall Policy Set up, Server Access Control			
COMPLIANCE SPECIFICATIONS				
EMC	EM61000-6-2, EM61000-6-4, EM61000-3-3, EM61000-3-12			
PCS Requirements ¹	SGSF-025-4, KS C IEC 62477-1			
Battery Requirements ²	KBIA-10104-01, KBIA-10104-02			
OPTION	Renewable Energy Connected Distribution Panel, PV Integrated Distribution Panel, PV Inverter(100kW), EMS Server System			

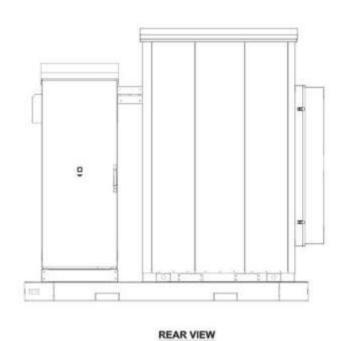
¹ SGSF-025-4 : Performance Test Requirement of Electric Storage System Type PCS / KS C IEC 62477-1 : Safety Requirement of Power Electronic Converter and System

² KBIA-10104-01, KBIA-10104-02 : Safety and Performance Test Method Energy Storage Type Lithium Secondary Battery

Renewable Energy Connection System Layout

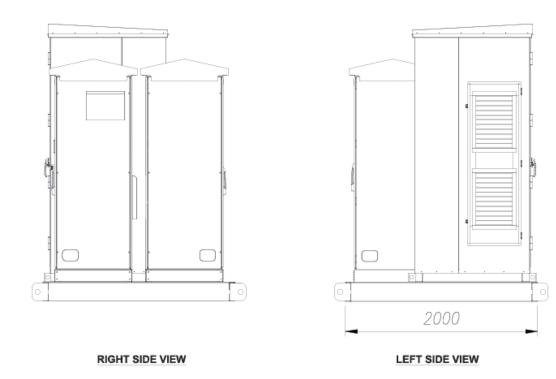
Model: AGTO 75-200R / AGTO 75-300R, AGTO 100-200R, AGTO 100-300R

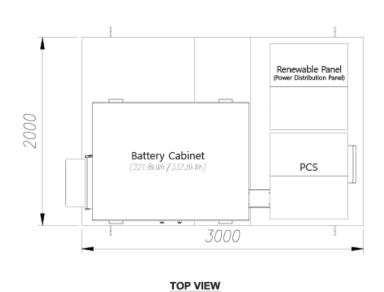




Renewable Energy Connection System Layout

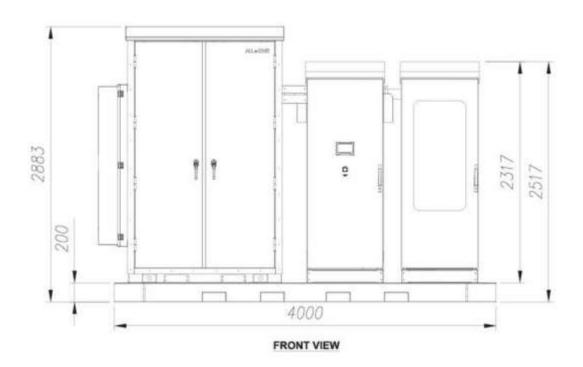
Model: AGTO 75-200R / AGTO 75-300R, AGTO 100-200R, AGTO 100-300R

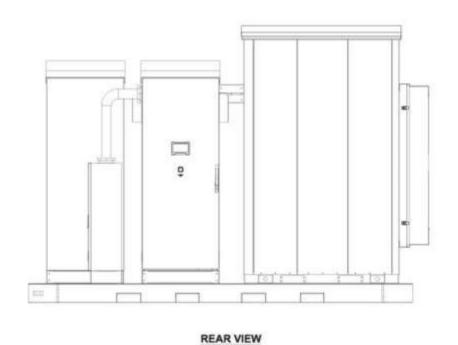




PV Integrated System Layout

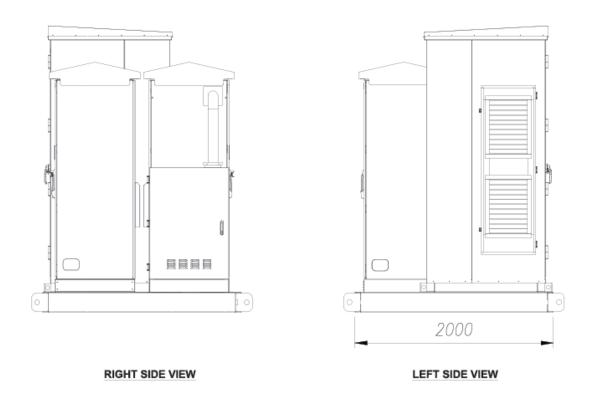
Model: AGTO 75-200T / AGTO 75-300T, AGTO 100-200T, AGTO 100-300T

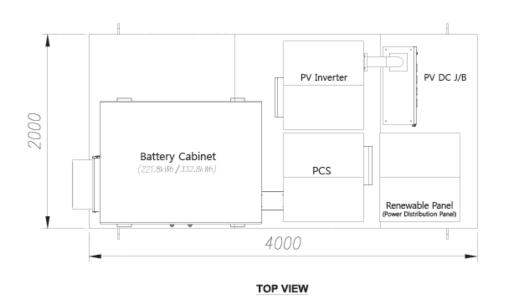




PV Integrated System Layout

Model: AGTO 75-200T / AGTO 75-300T, AGTO 100-200T, AGTO 100-300T





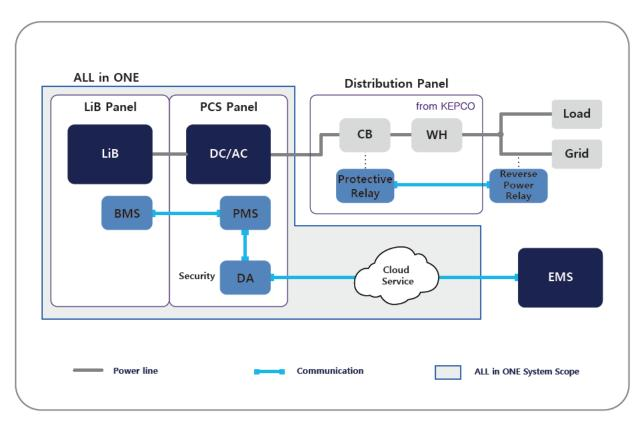
ALL in ONE Indoor

Electricity Price Saving System



AGTI Model

Configuration of ALL in ONE Electricity Price Saving System



1 PV : Photovoltaic

² LiB: Lithium Ion Battery

3 BMS: Battery Management System

⁴ PCS : Power Conditioning System

5 Ethernet Switch: Switching Hub for Ethernet



ALL in ONE Indoor

ALL in ONE Indoor is an integrated product which includes the essential elements of ESS such as the PCS and battery..

ALL in ONE Indoor is a Grid-Tied model which operates in grid connected state, and various applications are available such as Peak Cut, Frequency Regulation and Renewable Energy Connection depending on customer's usage purpose.

ALL in ONE Indoor (Grid Tied Model)

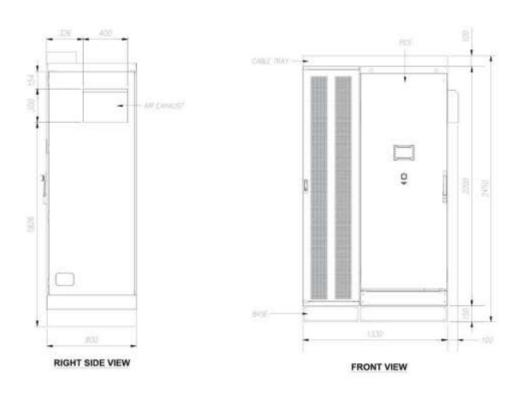
Model Comparison	AGTI 50-100	AGTI 75-200	AGTI 100-200			
PERFORMANCE SPECIFICATIONS						
AC Battery Capacity	100kWh	200kWh	200kWh			
AC Rated Output	50kW	75kW	100kW			
Availability	Above 97%	Above 97%	Above 97%			
Round Trip Efficiency	89%	92%	92%			
ENVIRONMENTAL SPECIFICATIONS						
Ambient Temperature	18℃ ~28℃	18℃ ~28℃	18℃ ~28℃			
Humidity	0~95%, Non-Condensing	0~95%, Non-Condensing	0~95%, Non-Condensing			
IP Protection (LiB Enclosure)	IP20	IP20	IP20			
IP Protection (PCS)	IP20	IP20	IP20			
Environment	Indoor	Indoor	Indoor			
AC Grid Connection	3phase 4wire 380V	3phase 4wire 380V	3phase 4wire 380V			
Electrical Transformer	Built In	Built In	Built In			
MECHANICAL SPECIFICATIONS						
Dimensions (W/D/H)	1,430mm X 800mm X 2,450mm	1,950mm X 800mm X 2,450mm	1,950mm X 800mm X 2,450mm			
Weight	2,400kg	3,250kg	3,250kg			
EMS SPECIFICATIONS						
EMS System	EMS based on cloud					
Security	SSR-VPN Tunneling, Firewall Policy Set up, Server Access Control					
COMPLIANCE SPECIFICATIONS						
EMC	EM61000-6-2, EM61000-6-4, EM61000-3-3, EM61000-3-12					
PCS Requirements ¹	SGSF-025-4, KS C IEC 62477-1					
Battery Requirements ²	KBIA-10104-01, KBIA-10104-02					
OPTION	EMS Server System					

¹ SGSF-025-4: Performance Test Requirement of Electric Storage System Type PCS / KS C IEC 62477-1: Safety Requirement of Power Electronic Converter and System 2 KBIA-10104-01, KBIA-10104-02: Safety and Performance Test Method Energy Storage Type Lithium Secondary Battery

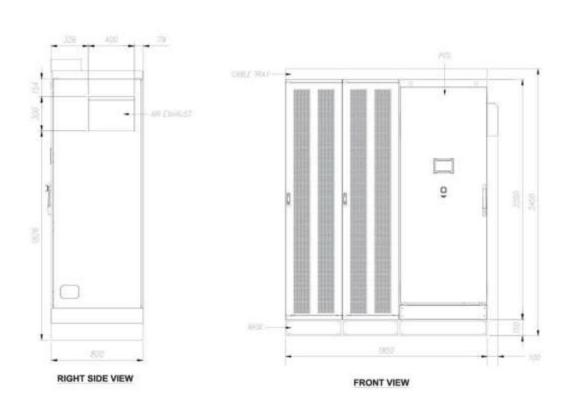
^{*} Product image and specification above may vary under the circumstances.

ALL in ONE Indoor

Electricity Price Saving System Layout Model: AGTI 50-100



Model: AGTI 75-200 / AGTI 100-200



Scalable model up to 4MWh

There are two models of AGTO 400-1500, AGTO 800-4000 which are scalable from 1.2MWh to 4MWh. E-House type ALL in ONE Outdoor series are available for diverse purposes such as efficient operation of renewable energy, stable power supply, and improving load factor via peak load reduction in places with high capacity: power plants, industrial complex, public facilities, and self-sufficient energy islands.

All in ONE Outdoor E-House Type



AGTO E-House Type

- PCS: 400kW

- Battery: 1.2MWh ~ 1.5MWh

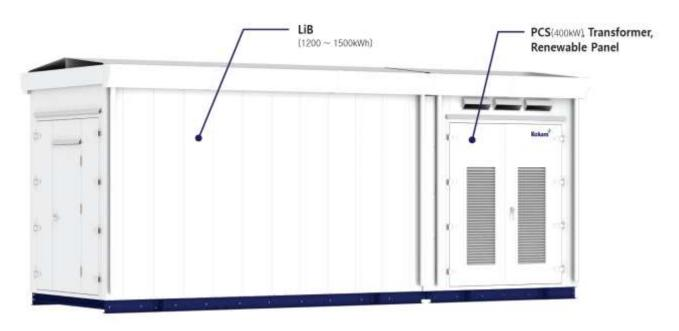


AGTO E-House Type

- PCS: 800kW

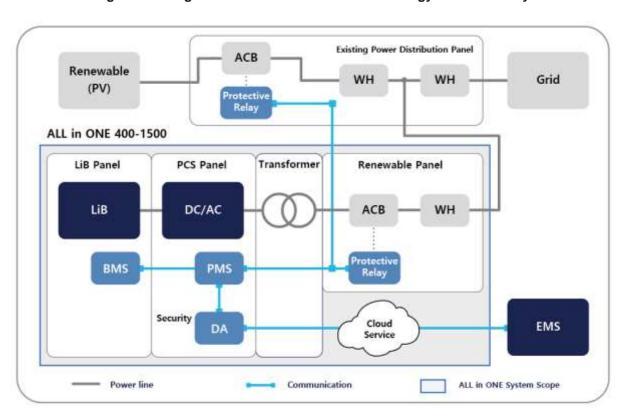
- Battery: 1.6MWh ~ 4MWh

Renewable Energy Connection System



AGTO Model

Configuration Diagram of ALL in ONE Renewable Energy Connection System



1 PV : Photovoltaic

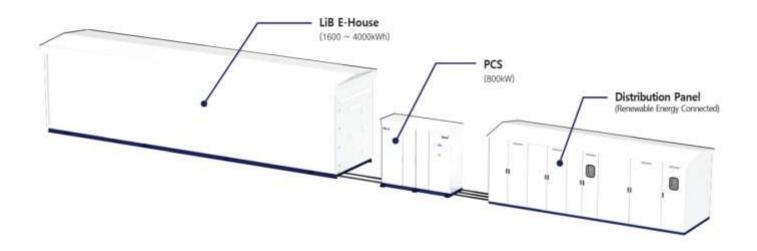
 ${\scriptstyle 2\,\text{LiB}}$: Lithium Ion Battery

 ${\scriptstyle 3\, BMS}$: Battery Management System

4 PCS: Power Conditioning System

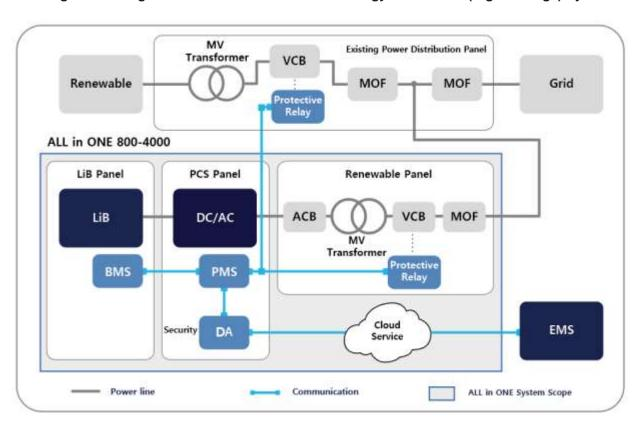
5 Ethernet Switch: Switching Hub for Ethernet

Renewable Energy Connection System (High Voltage)



AGTO Model

Configuration Diagram of ALL in ONE Renewable Energy Connection (Hight Voltage) System



1 PV : Photovoltaic

² LiB: Lithium Ion Battery

3 BMS: Battery Management System

⁴ PCS: Power Conditioning System

5 Ethernet Switch : Switching Hub for Ethernet



ALL in ONE Outdoor E-House integrates essential elements for ESS such as the PCS, battery and renewable panel. High capacity Outdoor E-House of ALL in ONE series has two models of AGTO 400-1500, AGTO 800-4000. ALL in ONE Outdoor E-House is Grid-Tied model which operates in grid connected state, and various applications are available such as Peak Cut, Frequency Regulation and Renewable Energy Connection depending on customer's usage purpose.

ALL in ONE Outdoor (Grid-Tied Model)

Model Comparison	AGTO 400-1500	AGTO 800-4000		
PERFORMANCE SPECIFICATIONS				
AC Battery Capacity	1.2 ~ 1.5 MWh (Scalable)	1.6 ~ 4MWh (Scalable)		
AC Rated Output	400kW	800kW		
Availability	Above 97%	Above 97%		
Round Trip Efficiency	92%	92%		
ENVIRONMENTAL SPECIFICATIONS				
Ambient Temperature	-20℃ ~+50℃	-20℃ ~+50℃		
Humidity	0~95%,	0~95%,		
numinity	Non-Condensing	Non-Condensing		
IP Protection (LiB Enclosure)	IP44	IP44		
Environment	Outdoor	Outdoor		
AC Grid Connection	3phase 4wire 380V	3phase 4wire 22,900V		
Electrical Transformer	Built In	Exterior		
MECHANICAL SPECIFICATIONS				
Dimensions (W/D/H)	7,736mm X 2,882mm X 3,406mm	12,190mm X 2,882mm X 3,406mm (Battery Enclosure) 2,600mm X 2,240mm X 2,350mm (PCS Enclosure) 7,000mm X 950mm X 2,505mm(Distribution Panel)		
Weight	16 tons	31 tons		
EMS SPECIFICATIONS				
EMS System	EMS based on cloud			
Security	SSR-VPN Tunneling, Firewall Policy Set up, Server Access Control			
COMPLIANCE SPECIFICATIONS				
EMC	EM61000-6-2, EM61000-6-4, EM61000-3-3, EM61000-3-12			
PCS Requirements ¹	SGSF-025-4, KS C IEC 62477-1			
Battery Requirements ²	KBIA-10104-01, KBIA-10104-02			
OPTION	EMS Server System, Renewable Energy connected Distribution Panel			

¹ SGSF-025-4 : Performance Test Requirement of Electric Storage System Type PCS / KS C IEC 62477-1 : Safety Requirement of Power Electronic Converter and System

² KBIA-10104-01, KBIA-10104-02 : Safety and Performance Test Method Energy Storage Type Lithium Secondary Battery

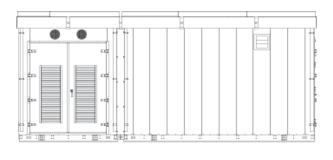
^{**} Product image and specification above may vary under the circumstances.

 $^{^{\}star}$ ALL in ONE product is a system including PCS, batteries, transformer, switch gear

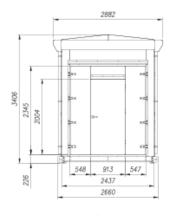
Renewable Energy Connection System Layout Model: AGTO 400-1500



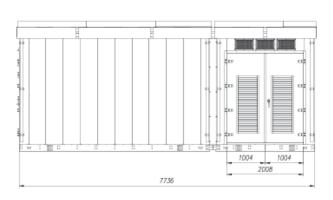
RIGHT SIDE VIEW



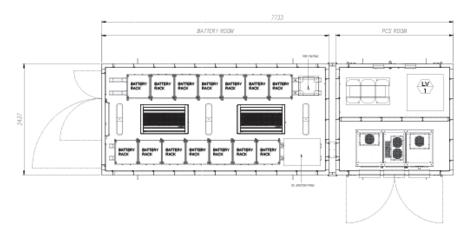
REAR VIEW



LEFT SIDE VIEW

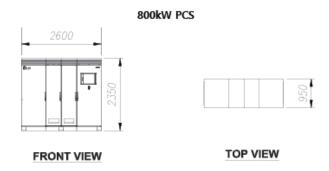


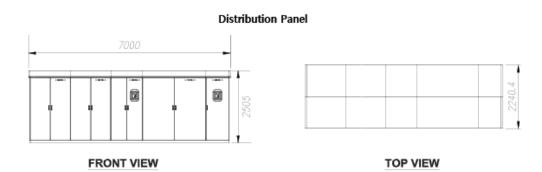
FRONT VIEW

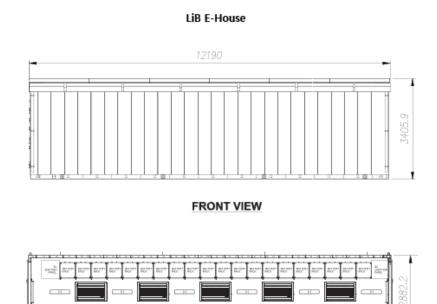


TOP VIEW

Renewable Energy Connection System (High Voltage) Layout Model: AGTO 800-4000









Tel +82 31 3620 100

Email battery@kokam.com

Corporate Headquarters

30-78, Gyeongsu-daero 1220beon-gil, Jangan-gu, Suwon-si, Gyeonggi-do South Korea 440-856

Manufacturing Plant

483-42, Yachon-ri, Gayagok-Myun, Nonsan-Si, Chungnam South Korea 320-840

- DISCLAIMERS OF WARRANTIES OF MERCHANTABLITY OR FITNESS FOR A PARTICULAR PURPOSE, OR THE MYTHOUT WARRANTY OF ANY KIND, EITHER EXPRESS OR IMPLIED, INCLUDING, BUT NOT LIMITED TO, THE IMPLIED WARRANTY OF FANY KIND, EITHER EXPRESS OR IMPLIED, INCLUDING, BUT NOT LIMITED TO, THE IMPLIED WARRANTY OF NON-INFRINGEMENT. THIS DOCUMENT COULD INCLUDE TECHNICAL OR OTHER MISTAKES INACCURACIES OR TYPOGRAPHICAL ERRORS, KOKAM ASSUMES NO RESPONSIBILITY FOR ERRORS OR OMISSIONS IN THE INFORMATION, DOCUMENTS, SOFTWARE, MATERIALS, AND/OR SERVICES WHICH ARI REFERENCED BY OR LINKED TO THIS DOCUMENT, KOKAM DOES NOT GRANT ANY EXPRESS OR IMPLIED RIGHT TO ANY PERSON OR BUSINESS ENTITY UNDER ANY PATENTS, COPYRIGHTS, TRADEMARKS, OR TRADE SECRET INFORMATION WITH RESPECT TO THE MATERIALS AND SERVICES. NO PORTION OF THE INFORMATION OR DOCUMENTS MAY BE REPRODUCED IN ANY FORM OR BY ANY MEANS WITHOUT THE PRIOR WRITTEN CONSENT OF KOKAM. IN NO EVENT SHALL KOKAM BE LIABLE TO ANY PERSON OR BUSINESS ENTITY FOR ANY SPECIAL, PUNITIVE, INCIDENTAL, INDIRECT OR CONSEQUENTIAL DAMAGES BASEI ON ANY USE OF THIS DOCUMENT.